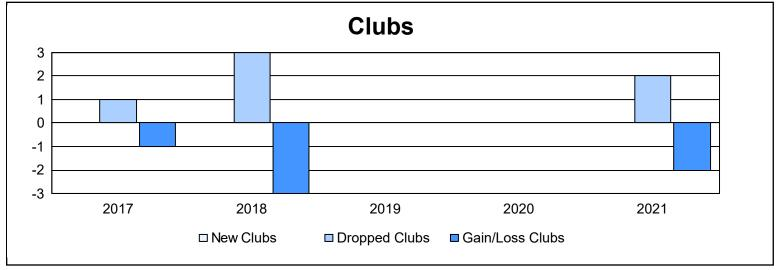
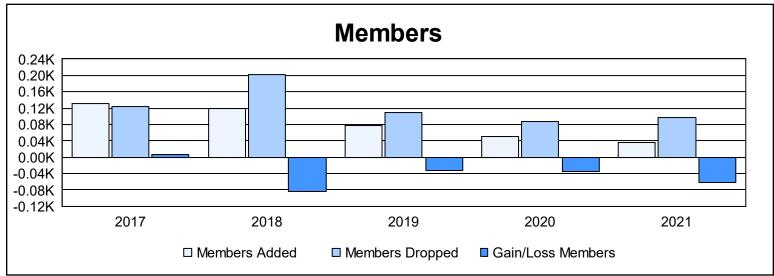
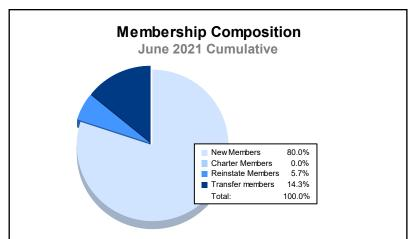
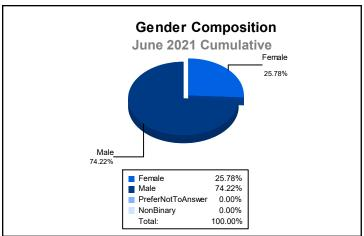
District 5 SKN As of June 2021 Cumulative

Year	New Clubs	Dropped Clubs	Gain/ Loss Clubs	New Members	Charter Members	Reinstate Members	Transfer Members	Total Member Added	Total Members Dropped	Gain/ Loss Members
2016-2017	0	1	-1	119	0	3	9	131	124	7
2017-2018	0	3	-3	110	0	2	8	120	203	-83
2018-2019	0	0	0	64	0	2	12	78	110	-32
2019-2020	0	0	0	45	0	1	5	51	86	-35
2020-2021	0	2	-2	28	0	2	5	35	97	-62
Average	0	1	-1	73	0	2	8	83	124	-41









MBR0065 Page 2 of 2 5/10/2022 2:54:53AM